## A Guide to Getting Started



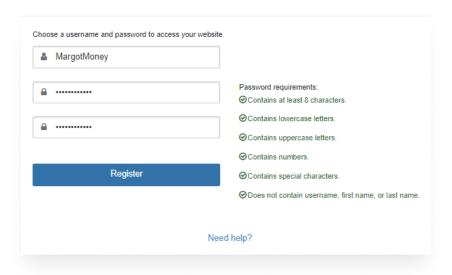
This User Guide details how to get started with your Integral Wealth Portal.

**Integral Wealth Portal** 

Your Integral Wealth Portal helps you see your financial life beyond the numbers. With our automated fact-finding questionnaire, you can get started with your Integral Wealth Portal on your own in just a few easy steps.

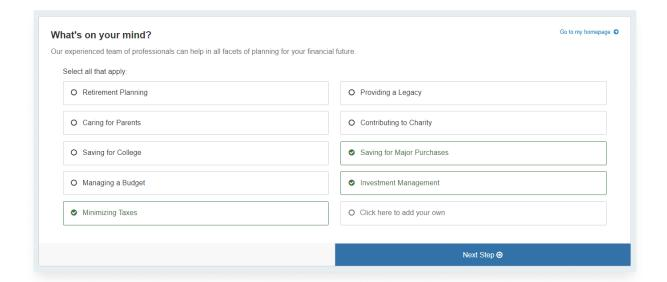
#### **Register For Your Integral Wealth Portal**

Click the link sent to your inbox to get started. Then, create your own secure username and password.



### **Complete the Series of Introductory Questions**

Answer a few basic questions to help us understand your current finances and future goals.



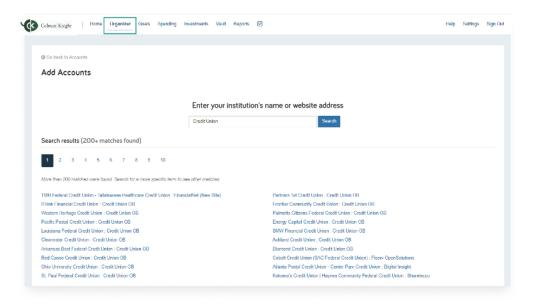
## A Guide to Getting Started



**Integral Wealth Portal** 

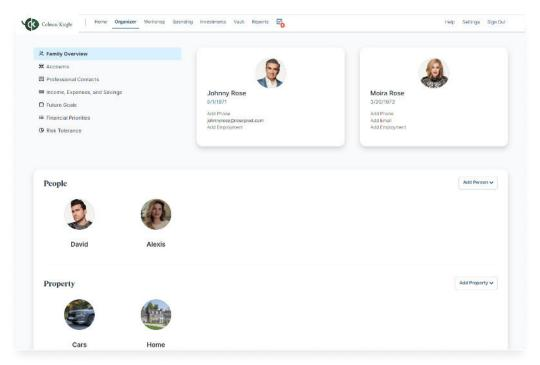
#### **Connect Your Financial Accounts**

From your Home page, click on **Organizer**, then **Accounts** to start adding your financial institutions, like bank and credit accounts.



#### **Personalize Your Website**

Customize your website by adding photos of what your wealth represents --- the people and things most important in your life.



5/2024 | A Guide to Getting Started

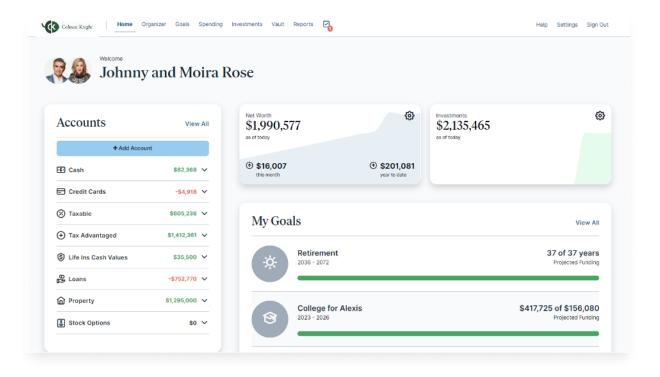
# A Guide to Getting Started



#### **Integral Wealth Portal**

#### See Your Finances Come to Life

Easily organize and track your financial goals with spending and budgeting tools, investment monitoring, and more.



Now you're ready to start managing your wealth with your Integral Wealth Portal!

5/2024 | A Guide to Getting Started